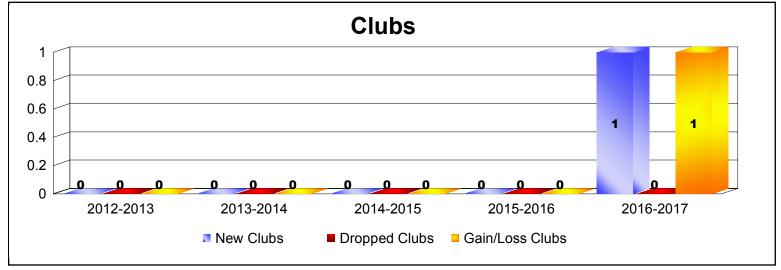
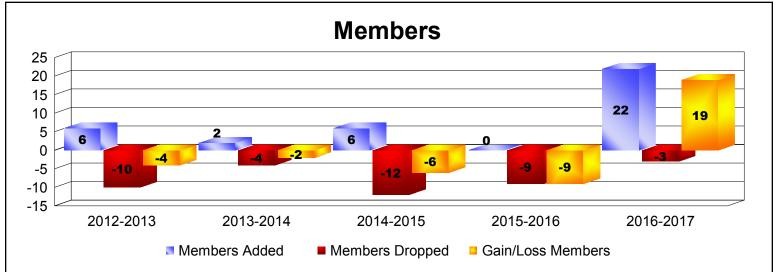
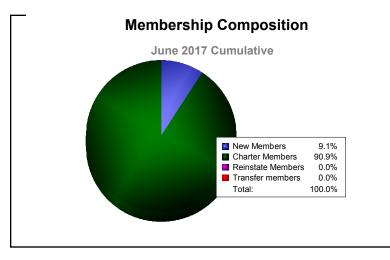
District E 1 ARUBA

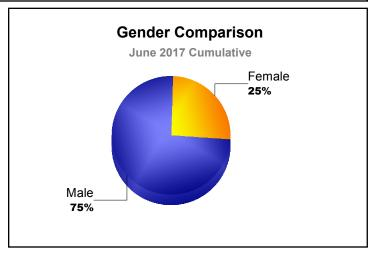
As of June 2017 Cumulative

Year	New Clubs	Dropped Clubs	Gain/ Loss Clubs	New Members	Charter Members	Reinstate Members	Transfer Members	Total Member Added	Total Members Dropped	Gain/ Loss Members
2012-2013	0	0	0	6	0	0	0	6	-10	-4
2013-2014	0	0	0	2	0	0	0	2	-4	-2
2014-2015	0	0	0	4	0	0	2	6	-12	-6
2015-2016	0	0	0	0	0	0	0	0	-9	-9
2016-2017	1	0	1	2	20	0	0	22	-3	19
Average	0	0	0	3	4	0	0	7	-8	0



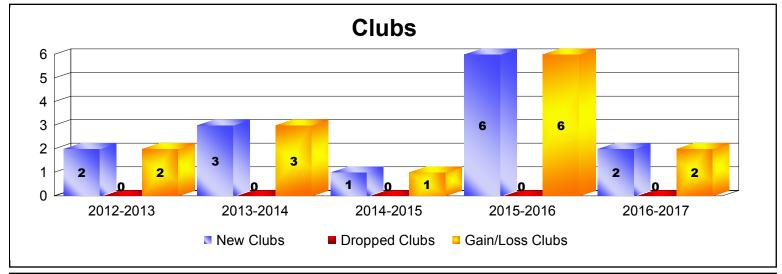


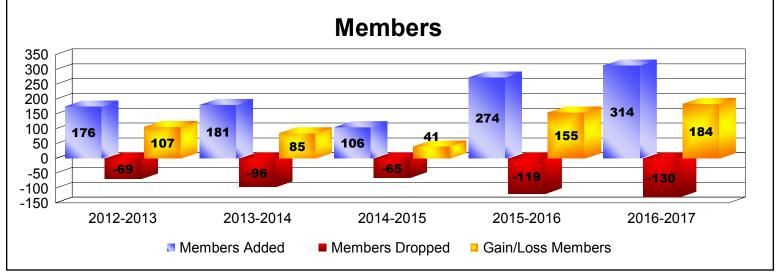


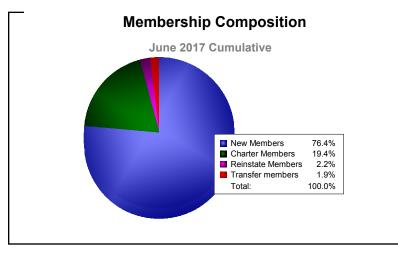


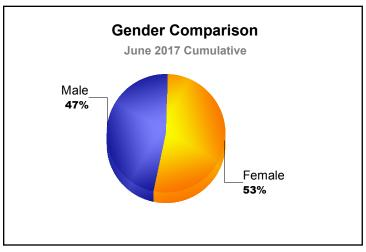
MBR0065 Page 1 of 3 7/21/2017 12:53:08PM

Year	New Clubs	Dropped Clubs	Gain/ Loss Clubs	New Members	Charter Members	Reinstate Members	Transfer Members	Total Member Added	Total Members Dropped	Gain/ Loss Members
2012-2013	2	0	2	118	56	0	2	176	-69	107
2013-2014	3	0	3	87	76	11	7	181	-96	85
2014-2015	1	0	1	83	22	0	1	106	-65	41
2015-2016	6	0	6	105	160	8	1	274	-119	155
2016-2017	2	0	2	240	61	7	6	314	-130	184
Average	3	0	3	127	75	5	3	210	-96	114









Year	New Clubs	Dropped Clubs	Gain/ Loss Clubs	New Members	Charter Members	Reinstate Members	Transfer Members	Total Member Added	Total Members Dropped	Gain/ Loss Members
2012-2013	0	0	0	6	0	0	0	6	-1	5
2013-2014	0	0	0	0	0	0	0	0	-3	-3
2014-2015	0	0	0	0	0	1	0	1	-5	-4
2015-2016	0	0	0	9	0	0	0	9	-12	-3
2016-2017	0	0	0	4	0	1	0	5	-14	-9
Average	0	0	0	4	0	0	0	4	-7	-3

